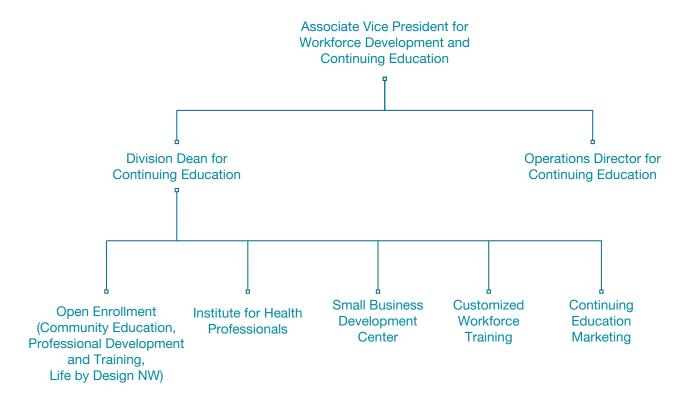
## Continuing Education

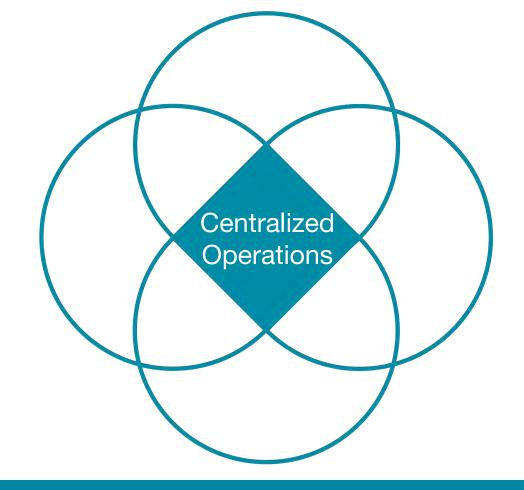
Marc Goldberg Tonya Booker Bonny Vösu

PCC Board of Directors March 1, 2018
















## Continuing Education Program Details

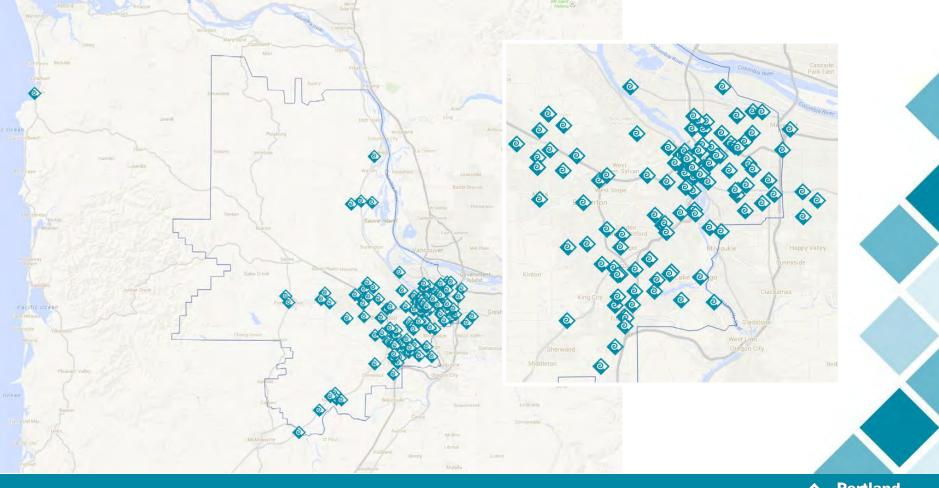
FY17 Combined Enrollment =

## 33,000

Classes offered 90+ on-campus and off-campus locations:

- Community Education All PCC campuses, four PCC centers, agencies, businesses, and online
- **CWT** CLIMB Center, Swan Island Center; on-site at businesses and organizations
- IHP CLIMB Center, Sylvania Campus, online, and clinical sites
- PDT CLIMB Center and online
- **SBDC** training offered at CLIMB Center, Willow Creek Center, and Southeast Campus; advising offered CLIMB Center, Cascade Campus, Willow Creek Center, and in the community







Meet Frank

CLIMB Institute of Health Professionals Phlebotomy program alumni











## Continuing Education

Marc Goldberg Tonya Booker Bonny Vösu

PCC Board of Directors March 1, 2018

